GILLETTE GENERATORS

LIQUID COOLED DIESEL ENGINE GENERATOR SET

Model	Н7	STANDBY	PRIME
		130°C RISE	105°C RISE
T4D-2500-60 HERTZ	60	250	250



All generator sets are USA prototype built and thoroughly tested. Production models are USA factory built and 100% load tested.



UL1446, UL508, UL142, UL498



NFPA 110, 99, 70, 37

All generator sets meet NFPA-110 Level 1, when equipped with the necessary accessories and installed per NFPA standards.



NEC 700, 701, 702, 708



ANSI

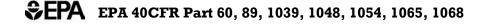
NEMA ICS10, MG1, ICS6, AB1

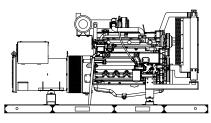
ANSI C62.41, 27, 59, 32, 480, 40Q, 81U, 360-05



SCE ASCE 7-05 & 7-10

All generator sets meet 180 MPH rating.



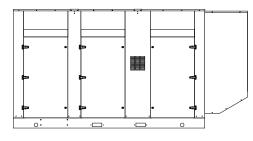


60 HZ MODEL

T4D-2500

"OPEN" GEN-SET

There is no enclosure, so gen-set must be placed within a weather protected area, uninhabited by humans or animals, with proper ventilation. Silencer not supplied, as installation requirements are not known. However, this item is available as optional equipment.



"LEVEL 2" HOUSED GEN-SET

Full aluminum weather protection and superior sound attenuation for specific low noise applications. Critical grade muffler is standard.

GENERATOR	VOLT	AGE	РН	HZ	130°C RISE ST	ANDBY RATING	105°C RISE P	RIME RATING
MODEL	L-N	L-L			KW/KVA	AMP	KW/KVA	AMP
T4D-2500-3-2	120	208	3	60	250/312	868	250/312	868
T4D-2500-3-3	120	240	3	60	250/312	752	250/312	752
T4D-2500-3-4	277	480	3	60	250/312	376	250/312	376
T4D-2500-3-5	127	220	3	60	250/312	821	250/312	821
T4D-2500-3-16	346	600	3	60	250/312	301	250/312	301

GENERATOR RATINGS

RATINGS: All three phase gen-sets are 12 lead windings, rated at .8 power factor. 130° C "STANDBY RATINGS" are strictly for gen-sets that are used for back-up emergency power to a failed normal utility power source. This standby rating allows varying loads, with no overload capability, for the entire duration of utility power outage. 105° C "PRIME RATINGS" are strictly for gen-sets that provide the prime source of electric power, where normal utility power is unavailable or unreliable. A 10% overload is allowed for a total of 1 hour, within every 12 hours of operation, on every PRIME RATED systems. All gen-set power ratings are based on temperature rise measured by resistance method as defined by MIL-STD 705C and IEEE STD 115, METHOD 6.4.4. All generators have class H (180°C) insulation system on both rotor and stator windings. All factory tests and KW/KVA charts shown above are based 130°C (standby), and 105°C (prime) R/R winding temperature, within a maximum 40°C ambient condition. Generators operated at standby power ratings must not exceed the temperature rise limitation for class H insulation system, as specified in NEMA MG1-22.40. Specifications & ratings are subject to change without prior notice.

APPLICATION & ENGINEERING DATA FOR MODEL T4D-2500-60 HZ

GENERATOR SPECIFICATIONS

Manufacturer	Stamford Generators
Model & Type S4L1D-D31	
	le, 12 Lead, 600V, Three Phase
Exciter	Brushless, shunt excited
Voltage Regulator	
Voltage Regulation	¹ / ₂ %, No load to full load
Frequency	
Frequency Regulation $\pm \frac{1}{2}\%$	
Unbalanced Load Capability	· · · · · · · · · · · · · · · · · · ·
One Step Load Acceptance	100% of nameplate rating
Total Stator and Load Insulation.	
Temperature Rise105°C	R/R, prime rating @ 40°C amb.
3 Ø Motor Starting @ 30% Voltag	
3 Ø Motor Starting @ 30% Voltag	
Bearing	
Coupling	Direct flexible disc.
Total Harmonic Distortion	Max 3½% (MIL-STD705B)
Telephone Interference Factor	Max 50 (NEMA MG1-22)
Deviation Factor	Max 5% (MIL-STD 405B)
Alternator	Self ventilating and drip-proof
Ltd. Warranty Period	24 Months from start-up date or
	1000 hours use, first to occur.

GENERATOR FEATURES

- World Renown Stamford Electric Generator having UL-1446 certification.
- Full generator protection with **Basler DGC-2020** controller, having UL-508 certification.
- Automatic voltage regulator with over-excitation, underfrequency compensation, under-speed protection, and EMI filtering. Entire solid-state board is encapsulated for moisture protection.
- Generator power ratings are based on temperature rise, measured by resistance method, as defined in MIL-STD 705C and IEEE STD 115, Method 6.4.4.
- Power ratings will not exceed temperature rise limitation for class H insulation as per NEMA MG1-22.40.
- Insulation resistance to ground, exceeds 1.5 meg-ohm.
- Stator receives 2000 V. hi-potential test on main windings, and rotor windings receive a 1500 V. hi-potential test, as per MIL-STD 705B.
- Full amortisseur windings with UL-1446 certification.
- Complete engine-generator torsional acceptance, confirmed during initial prototype testing.
- Full load testing on all engine-generator sets, before shipping.

ENGINE SPECIFICATIONS AND APPLICATIONS DATA

ENGINE

ManufacturerVOLVO-PENTA
Model and TypeTAD1371VE, 4 cycle, liquid Cooled
AspirationTurbo After Cooler, Air to Air
Charged Air Cooled SystemAir to Air
Cylinder Arrangement
Displacement Cu. In. (Liters)
Bore & Stroke in (Cm)
Compression Ratio
Main Bearings Tin Overlay with Babbit Backing
Cylinder HeadCast Iron with overhead Cam
PistonsAluminum Alloy with Graphite Coating
CrankshaftInduction Hardened, Heat Treated Forged
Valves Heat Treated and Hardened Exhaust Valve
Governor Electronic, EMS 2.2
Frequency Regulation± 1/4%
Air CleanerDry, Replaceable Cartridge
Engine Speed1800 rpm
Max Power, bhp (kwm) Standby
BMEP: psi (MPa) Standby
Ltd. Warranty Period 2 Year or 1000 hrs, first to occur

FUEL SYSTEM

Туре	. Diesel Fuel Oil (ASTM No. 2-D)
Combustion System	Direct Injection
Fuel Injection Pump	Electronic, Delphi E3
24 VDC Coolant heaters	Optional Equipment
Fuel Filter	Yes with Water Separator

FUEL CONSUMPTION

GAL/HR (LITER/HR)	STANDBY	PRIME
100% LOAD	18.7 (70.7)	17.3 (65.3)
75% LOAD	14.3 (54.0)	13.2 (49.8)
50% LOAD	9.71 (36.8)	9.19 (34.8)

OIL SYSTEM

Туре	Full Pressure
Oil Pan Capacity qt. (L)	
Oil Pan Cap. W/ filter qt. (L)	
Oil Filter	3, Replaceable Cartridge type

ELECTRICAL SYSTEM

Recommended battery to $-18^{\circ}C(0^{\circ} \text{ F})$:(2) 12 VDC, BCI# 31, Max. Dimensions: 14"lg x 6 3/4" wi x 10" hi, with standard round posts. Min output 1000 CCA. Battery tray (max. dim. at 15"lg x 7"wi). This model has (2) battery trays, (2) hold down straps, (2) sets of battery cables, and (1) battery charger. Installation of (2) 12VDC starting batteries connected in series for 24VDC output is required, with possible higher AMP/HR rating, as described above, if the normal environment temperature averages $-13^{\circ} \text{ F} (-25^{\circ}\text{C})$ or cooler.

CERTIFICATIONS

All engines are EPA emissions certified. All non-emergency stationary diesel engines are Tier IV Final compliant.

APPLICATION & ENGINEERING DATA FOR MODEL T4D-2500-60 HZ

COOLING SYSTEM

Type of System Air to Air, Charged Air Cooler
Coolant PumpPre-lubricated, self-sealing
Cooling Fan TypePusher
Fan Diameter inches (cm)
Fan drive ratio1.04:1
Ambient Capacity of Radiator °F (°C)131 (55)
Engine Jacket Coolant Capacity gal. (L)
Radiator Coolant Capacity gal. (L)
Water Pump Capacity gpm (L/min)122 (462)
Heat Reject Coolant: Btu/min12,682
Air to Air Heat Reject, BTU/min11,715
Heat Radiated to Ambient, BTU/min4,253
Low Radiator Coolant Level ShutdownStandard
Note: Coolant temp. shut-down switch setting at 228°F (109°C) with
50/50 (water/antifreeze) mix.

COOLING AIR REQUIREMENTS

Combustion Air cfm (m ³ /min)	
Max Air Intake Restrictions:	
Clean Air Cleaner, KPA (psi)	
Radiator Cooling Air, SCFM (m ³ /min)	

EXHAUST SYSTEM

Exhaust Outlet Size	8"
Max. Back Pressure in KPA (in. H2O)	
Exhaust Flow, at rated KW, CFM (m3/min)	
Exhaust Temp, (Stack) °F (°C)	932 (500)

SOUND LEVELS MEASURED IN dB(A)

	Open	Level 2
	Set	Encl.
Level 2, SCR/Residential Silencer		

Note: Open sets (no enclosure) have installed selective catalytic reduction/residential silencer system. Level 2 enclosure has installed selective catalytic reduction/residential silencer. Sound tests are averaged from several test points and taken at 23 ft. (7 m) from source of noise at normal operation.

DERATE GENERATOR FOR ALTITUDE

3% per 1000 ft. (305m) above 3000 ft. (914m) from sea level

DERATE GENERATOR FOR TEMPERATURE

2% per 10°F (5.6°C) above 104°F (40°C)

DIMENSIONS AND WEIGHTS

	Open	Level 2
	Set	Enclosure
Length in (cm)		
Width in (cm)		
Height in (cm)		
Net Weight lbs (kg)	5777 (2620)	
Ship Weight lbs (kg)	6052 (2745)	

BASLER DGC-2020 DIGITAL MICROPROCESSOR CONTROLLER



Basler DGC-2020

The "**2020**" controller is a highly advanced integrated gen-set control system for single gen-set applications. This controller includes a backlit LCD display which <u>continuously</u> displays the status of the engine and generator at all times.

Basler "**DGC-2020**" includes: Generator metering (including three phase) • Engine – Generator protections including IEEE-[27] under voltage, [32] power, [40] loss of excitation, [59] over voltage, [81] over and under frequency, Exercise timer • SAE J1939 engine ECU communications • Expansion capabilities for both inputs and outputs with expansion • Remote communications through RS-485 to Basler's RDP110 remote Display panel • (16) programmable contact inputs • (15) programmable contact outputs- (3) for up to 30AmpDC and (12) for up to 2 Amp DC • Illuminated Text Display • Front panel menu scroll buttons • Front panel operation mode buttons for STOP, RUN and AUTO • Alarm Silence and Lamp Test buttons This controller includes expansion features including, RS485 (using MODBUS), direct USB connection with PC, expansion optioned using BESTCOMSPlus for remote annunciation and remote relay interfacing for a distance of up to 3300FT. The controller software is freely downloadable from the internet and allows monitoring with direct USB cable, LAN, or by internet via the built in web interface.



Further expansion is available by adding the optional RDP-110 remote display panel module. This featured device will allow Four programmable LEDs (2) alarms and (2) pre-alarms • (17) alarms and pre-alarms displayed from Basler controller • audible alarm horn •

lamp test and alarm silence buttons • RD100 local power supply inputs of either 12vdc or 24vdc • connects through Basler controller through RS-485 communications protocol • conduit box included for (2) mounting configurations- either surface mount or semi-flush mounting.

STANDARD FEATURES FOR MODEL T4D-2500-60 HZ

STANDARD FEATURES

CONTROL PANEL:

Basler DGC-2020 digital microprocessor with logic allows programming in the field. Controller has:

- STOP-MANUAL-AUTO modes and automatic engine shutdowns, signaled by full text LCD indicators:
- · Low oil pressure
- Engine fail to start • Engine over speed

• Over & under voltage

- High engine temp • Low Radiator Level
- Engine under speed
- Three auxiliary alarms
- Battery fail alarm

Also included is tamper-proof engine hour meter

ENGINE:

Fuel filter • Full flow Oil filter • Air filter • Fuel pump • Oil pump • Solenoid type starter motor • Hi-temp radiator • Jacket water pump • Thermostat • Pusher fan and guard • Exhaust manifold • Electronic Governor • 24 VDC battery charging alternator • Flexible fuel and exhaust connectors • Vibration isolators • Open coolant recovery system with 50/50 water to anti-freeze mixture • flexible oil & radiator hose • Shut-down sensors for low oil pressure, high coolant temp., low coolant level, high ambient temp.

Design & specifications subject to change without prior notice. Dimensions shown are approximate. Contact Gillette for certified drawings. DO NOT USE DIMENSIONS FOR INSTALLATION PURPOSES.

AC GENERATOR SYSTEM:

AC generator • Shunt excited • Brushless design • Circuit Breaker installed and wired to gen-set • Direct connection to engine with flex disc • Class H, 180°C insulation • Self ventilated • Drip proof construction • UL Certified

VOLTAGE REGULATOR:

1% Voltage regulation • EMI filter • Under-speed protection • Over-excitation protection • total encapsulation

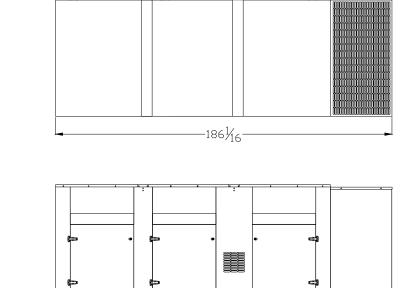
DC ELECTRICAL SYSTEM:

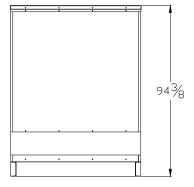
Battery trays • Battery cables • Battery hold down straps • 3-stage battery charger with float, absorption, & bulk automatic charge stages

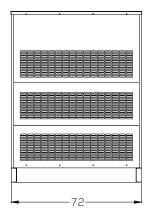
WEATHER / SOUNDPROOF ALUMINUM HOUSING:

Corrosion Resistant Protection consisting of:

- (9) Heated and Agitated Wash Stages ٠
- Zinc Phosphate Etching-Coating Stage
- Final Baked on Enamel Powder Coat
- 18/8 Stainless Steel Hardware







0. 0 -152